ENVIRONMENTAL PRODUCT DECLARATION

In accordance with ISO 14025 and EN 15804:2012+A2:2019

## **ERW Hot Formed Bare Pipes**

BF Routed Steel

## from Borusan Pipe



PROGRAMME The International EPD® System www.environdec.com

EPD REGISTIRATION NUMBER S-P-04827 PROGRAMME OPERATOR EPD International AB

PUBLICATION DATE 2022-08-21

**REVISION DATE** 2024-05-31





An EPD should provide current information and may be updated if conditions change. The stated validity is therefore subject to the continued registration and publication at: **environdec.com** 

LOCAL OPERATOR EPD Turkey

**VALID UNTIL** 2027-08-20



# **PROGRAMME INFORMATION**

#### **Programme Information**

Programme	:	The International EPD® System
Address	:	EPD International AB Box 21060 SE
Website	:	www.environdec.com
E-mail	:	info@environdec.com

#### Information about verification and reference PCR:

CEN standard EN 15804 serves as the Core Product Categor
<b>Product category rules (PCR)</b> PCR 2019:14 Construction products (EN 15804:A2) Version
<b>PCR review was conducted by</b> The Technical Committee of the International EPD® System. Review chair: Claudia A. Peña, University of Concepción, Ch The review panel may be contacted via the Secretariat www.
Independent third-party verification of the declaration and da
<b>Third party verifier</b> Sunil Kumar SimaPro partners for India & Sri Lanka, SIPL Pvt Ltd
Procedure for follow-up of data during EPD validity involes the Ves Ves Ves

#### LCA Study & EDP Design Conducted by

Semtrio Sustainability Consulting BUDOTEK Teknopark, No 8/27 Umraniye / Istanbul Turkey www.semtrio.com

Borusan Pipe has the sole ownership, liability, and responsibility for the EPD. EPDs within the same product category but from different programmes may not be comparable. EPDs of construction products may not be comparable if they do not comply with EN 15804. For further information about comparability, see EN 15804 and ISO 14025.



E-100 31 Stockholm, Sweeden

ory Rules (PCR)

1.1

See www.environdec.com/TC for a list of members. hile. .environdec.com/contact.

ata, according to ISO 14025:2006:

D verification

Approved by International EPD System Technical Commiee, supported by the Secretariat

hird party verifier:



# COMPANY INFORMATION

#### **Owner of the EPD**

**Borusan** Birleşik Boru Fabrikaları **San. ve Tic. A. Ş.** Ata Mh. Sanayi Cd. No: 54/68 16601 Gemlik/Bursa

Contact Ahu OLGUN aolgun@borusan.com

The first industrial enterprise of one of Türkiye's foremost business conglomerates, the Borusan Group, Borusan Pipe, marked its 65th anniversary in 2023. Since its founding on the first day, Borusan Pipe has continued investing in solutions that create value for its partners with a global vision.

Today, Borusan Pipe continues its global business with more than 2,800 employees and offers more than 4,000 product varieties. Its eleven facilities across three continents and high sales volume have placed it on the map as a leading manufacturer in the steel pipe industry in Europe and the world.

Borusan Pipe brings its experience, expertise, and passion worldwide with state-of-the-art pipes addressing all areas ranging from automotive to construction and energy to machinery production. The company continued its investments with a global perspective following market dynamics. It made its first overseas investment in 2001 when it bought the facility in Vobarno and founded Borusan Vobarno Tubi S.p.A. The company then established Borusan Pipe US Inc. in 2014 to manage its Houston Baytown factory investment in the United States. Borusan Pipe US Inc. achieved success soon thanks to its advanced technology and innovative products. It won the "Best Pipe Manufacturer" award given by one of the most prestigious publications in the United States, the American Metal Market, in 2016, 2017, and 2020. In 2023, within the scope of its strategy to become a local player in global markets, Borusan Pipe acquired Berg Pipe, which produces at the highest quality and largest capacity in the USA

Having entered Türkiye's pioneering overseas investors with these breakthroughs, Borusan Pipe seeks investment opportunities in different countries and aims to boost Türkiye's competitiveness.

In addition to its contributions to our country with its exports to various countries in America, Europe, Africa, and Asia, it is also a driving force for the Turkish economy with the development assurance it gives for the coming years.

Having been ranked among Türkiye's top 100 industrial enterprises for 50 years, Borusan Pipe goes beyond merely manufacturing pipes with its thousands of products, reliable service, quality, and the trails it has blazed in Türkiye and the world and builds Türkiye's future. It delivers a sustainable society with management policies, a developed country, and a secure future with large-scale investments.







### **Production Site**


Gemlik Ata Mah. Sanayi Cad. No: 54/68 16601 Gemlik/Bursa



- Solution States and St
- Workforce of 2,800 people
- Begin Has its own port (Borusan Port) adjacent to the mill, which brings operational flexibility in terms of logistics inbound and outbound
- Sole 24.5 m single seam API/ISO/EN large diameter line pipe producer in Europe

#### **Corporate Structure**

BMB Holding A. Ş. owns 73,48% shares of Borusan Pipe and the remainder 26,52% is publicly traded. Borusan Pipe is the first industrial organization the Borusan Group, one of Türkiye's foremost business conglomerates.







06

# PRODUCT INFORMATION

**Product Name** 

## **ERW Hot Formed Bare** Pipes

**ERW Line Pipes Quality Certificates** AD-2000 WO, AD-2000 W4, PED

### **Tests & Certificates**

- Visual and Dimensional Inspection •
- Mechanical Tests: Tensile, Flattening, Expanding, • Bending Weld Ductility, Fracture Toughness, PP, PE Testing
- Metallographic Examination Purity Analysis •
- **Chemical Analysis** ٠
- Hydrostatic Test ٠
- Non Destructive Inspection: Eddy Current, Ultrasonic Test (Weld Check) Ultrasonic (full body, optional) •
- Mill Test Certificates Acc. to EN 10204 2.1; 2.2; 3.1; 3.2 •
- NDT Standards UT (EN ISO 10893-11 Level U2), ET (EN ISO 10893-2 Level E2), API, EN ISO 3183, ٠ CSA Z.245.1

### **Finishing Operations**

- Plain end-square cut
- Bevelled ٠
- Zaplok™ ٠
- Threaded and coupled ٠

### Threading

60.3 mm≤OD≤88.9 mm: API 5L (Line Pipe according to API 5B, API 5CT)

## Heat Treatment

21.3 mm≤OD≤88.9 mm: full body



## **Self Anchor**

## **Superior Qualities of Borusan Self Anchor Pipes**

- · Easy to thread.
- Save time, save labor, save cost.
- Suitable for galvanizing upon special order.
- Satisfying tensile and yield strengths. •
- · Europe's choice: Thanks to its high standards, Borusan Self Anchor pipes are exported to European countries for years.

## **Engineering Tubes Tests & Inspections**

- Visual Examination
- **Dimensional Inspection**
- Metallographic Inspection •
- **Tensile Test**
- Drift Expanding / Flaring Test
- Flattening Test •
- Hardness Testing (HV, HRB, HRC)
- Ultrasonic Testing
- · Flanging Test
- Chemical Analysis •
- Eddy Current Testing
- Surface Roughness Measurement

## **Tests & Inspections**

- Cutting
- End Finishing
- Washing
- Bending
- Drilling
- **CNC Machining**
- Laser Cutting
- Pressing

## **Tests & Inspections**

• MTC (Mill Test Certificates) acc. to EN 10204 3.1; 2.2

## **Fire Sprinkler Pipes**

### **Technical Specifications**

- FM approved
- UL/C-UL ListedNSF certified
- Tight tolerances
- Consistent wall thickness, straightness, roundness
- CE, PED certified
- Pressure tested
- Reliable high steel quality
- Plain Ends, Grooved or Threaded & Coupled
- Custom length availability

### **Fire Sprinkler Pipe Specifications**

- ASTM A53 & ASTM A795 production standards available; Light wall, Sch7, Sch10, Sch30, Sch40 and Sch 80
- EN 10217 & EN 10255 production standards available; Light wall, light, medium, heavy series
- Easy to weld & install
- Saves labor, time and cost
- Pressure ratings exceeding 300 psi
- Compatible for use in wet, dry, preaction and deluge sprinkler systems
- Plain end, roll grooved, threaded & coupled
- Custom length available
- Tight tolerances
- Consistent roundness, straightness and wall thickness
- Reliable high steel quality
- Inside weld bead can be removed
- Pressure tested

### **Sizes**

ERW Line Pipes	Self Anchor	Fire Sprinkler Pipes
<b>Outside Diameter</b>	<b>Outside Diameter</b>	Outside Diameter
20mm - 88.9mm	20mm - 88.9mm	21.3mm - 88.9mm
Wall Thickness	Wall Thickness	<b>Wall Thickness</b>
1.9mm - 10mm	1.9mm - 10mm	1.9mm - 10mm
<b>Length</b>	<b>Length</b>	<b>Length</b>
3.00m - 12.80m	3.00m - 12.80m	3.00m - 12.80m

### **Technical Specifications**

Production Standards	Steel Grades
ERW Line Pipes	
API 5L (PSL 1, PSL 2)	Up to X70
API 5CT	J55
CSA Z 245.1	Up to Gr 359
EN ISO 3183	Up to L485 M, ME
SI 530	Grade B
Self Anchor	
EN 10210	S355JRH, 28Mn6
EN 10219	S355JRH, 28Mn6
Engineering Tubes	
EN 10305-3, EN 10305-2, EN 10305-5	S235JR, S275J2, S355J2, D DP1000, 20MnB5, 22MnB5,
Fire Sprinkler Pipes	
ASTM A53, ASTM A795	Grade A, Grade B
EN 10217, EN 10255	P195, P235, P265, S195

C01, DC03, DC04, S315MC - S700MC, HC260LA - HC2500LA, DP500 – 26MnB5, 30MnB5, 34MnB5, DX51, DX52, DX53, S220, S350

#### **LCA Information**

#### **Declared unit**

1 tonne (1000kg) of fabricated steel product manufactured in Gemlik facility (TR).

#### **Reference service life**

Not applicable

#### Time representatives

The production data in this LCA study represents the period of 1st January 2021 and 30th September 2021.

#### Database(s) and LCA software used

Simpro v9.2 and Ecoinvent v3.7.1

#### Description of system boundaries

Cradle to gate (A1-3) with options, modules C1-C4, module D.

#### Data quality and data collection

According to EN 15804:2012+A2:2019 specific data was used for module A3 (Processes the manufacturer has influence over) and was gathered from Borusan Gemlik plant. Specific data includes actual product weights, amounts of raw materials used, product content, energy consumption, transport figures, water consumption and amounts of wastes. For A1 and A2 modules, according to EN 15804:2012+A2:2019, generic data was applied and was obtained from Ecoinvent v3.7.1

#### Allocation

Mass allocation has been applied for preconsumer recycled materials according to EN 15804:2012+A2:2019.

#### Cut-off rules

Life Cycle Inventory data for a minimum of 99% of total inflows to the three life cycle stages have been included and a cut-off rule of 1% regarding energy, mass and environmental relevance was applied. Impacts caused by treatment operations have been calculated lower than 1% environmental relevance.

## Modules declared, geographical scope, share of specific data (in GWP-GHG indicator) and data variation

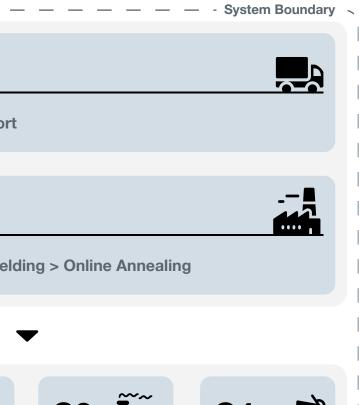
	Pr	oduct Sta	ige	Constr Proces	ruction s Stage		Use Stage				End of Life Stage				Resource Recovery Stage		
<b>X</b> Declared <b>ND</b> Not Declared	Raw Material Supply	Transport	Manufacturing	Transport from the gate to the site	Assembly	Use	Maintanence	Repair	Replacement	Refurbisment	Operational Energy Use	Operational Water Use	De-construction	Transport	Disposal	Waste Processing	Reuse - Recovery - Recycling Potential
Modules	A1	A2	A3	A4	A5	B1	B2	В3	B4	В5	B6	B7	C1	C2	C3	C4	D
Modules Declared	х	х	х	ND	ND	ND	ND	ND	ND	ND	ND	ND	х	х	х	х	x
Geography	GLO	GLO	TR	_	-	_	_	_	-	_	-	_	GLO	GLO	GLO	GLO	GLO
Specific data used		>99.5%		-	_	_	_	_	_	_	-	_	-	-	-	-	-
Variation- products	N	ot Releva	nt	_	_	_	_	_	_	_	_	_	_	_	_	_	_
Variation-sites	N	ot Releva	nt	_	_	_	_	_	_	_	-	_	_	_	_	_	-

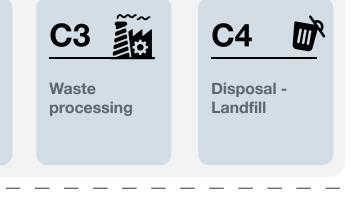
#### **System Diagram**

A1 .		A2
Hot Rolled Coil S	teel	Tran
Other Raw Mater	ial	
		A3
		ERW
C1 :::	C2	
De- construction	Trans	sport to



D







#### A1 - Raw Materials Supply

This stage takes into account raw material extraction, processing and energy used in the production process.

#### A2 - Transport to the Manufacturer

This stages include transportation of the raw materials from supplier to factory gate. Transportation types are considered as seaway, road, etc.

#### A3 - Manufacturing

This stage includes energy and water consumption during the manufacturing process. Additionally, packaging materials are covered by this stage. Followed production processes are as;

- Tape slitting section ٠
- Welding

#### C1 - De-construction

The dismantling of steel pipe has a very low impact considering the impact throughout the life of the installation. It is assumed that, in C1 module, same electricity and diesel is consumed as during the construction installation of steel pipe.

#### C2 - Transport to Waste Processing

An average distance of 100km has been assumed for the transport to recycling facility. Transport is calculated on the basis of a scenario with the parameters described in the table below.

Parameters C2	Module
Transport by road*	Lorry >32 metric ton
Distance (km)	100
Database	Ecoinvent v3.7.1

\*Technology is euro 6

#### C3 - Waste Processing for Reuse, Recovery and/or Recycling

The material and energy expenses required for Module C3 are negligible. It is assumed that there is no sorting or processing required for steel pipes.

#### C4 - Final Disposal

100% of used product after the lifetime will be collected and recycled into the manufacturing system. It is assumed that 5% of the product is lost during deconstruction and 95% is reached to recycling system.

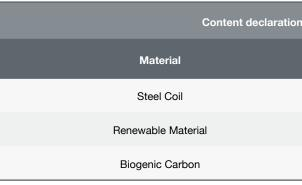
#### **D** - Reuse, Recovery or Recycling Potential

Scrap inputs to the production stage are substracted from scrap to be recycled at end of life in order to obtain the net scrap output from the product system. This remaining net scrap is then delivered to recycling process. Module D reports the environmental aspects of recycled scrap generated at the end of life minus that used at the production stage.

#### Information on Which Life Cycle Stages Are Not Considered

This EPD only covers the Cradle to Gate A1-3, C1-4 and D stages because other stages are very dependent on particular scenarios and are better developed for specific building or construction works.

#### **Content Declaration**



#### \*The product does not content "Candidate List of Substances of Very High Concern (SVHC)" compounds.



n of 1	of 1000kg of ERW Steel Pipe							
	Share							
	99.0 - 99.9%							
	0%							
	0%							

# **ENVIRONMENTAL** PERFORMANCE

#### **Potential Environmental Impact**

Mandatory Indicators According to EN 15804


	Results for 1000kg of ERW Steel Pipe										
Indicator	Unit	A1:A3	C1	C2	C3	C4	D				
GWP-fossil	kg CO2 eq	2683	1.28	8.67	0	0.262	-1647				
GWP-biogenic	kg CO2 eq	21.8	0.031	0.019	0	8.13E-04	-8.83				
GWP-luluc	kg CO2 eq	2.56	1.65E-03	2.53E-03	0	7.12E-05	-0.757				
GWP-total	kg CO2 eq	2708	1.31	8.70	0	0.263	-1657				
ODP	kg CFC 11eq	1.41E-04	7.22E-08	2.13E-06	0	1.08E-07	-7.34E-05				
АР	mol H+ eq	11.7	6.19E-03	0.027	0	2.48E-03	-6.97				
EP-Freshwater	kg PO43- eq	1.29	7.86E-04	3.03E-03	0	3.32E-04	-0.750				
EP- Aquatic Freshwater	kg P eq	0.135	9.32E-05	6.50E-05	0	2.76E-06	-0.070				
EP-Marine	kg N eq	2.35	1.28E-03	6.11E-03	0	8.60E-04	-1.44				
EP-Terrestrial	kg N eq	26.1	0.012	0.068	0	9.47E-03	-15.9				
РОСР	kg NMVOC eq	11.6	4.50E-03	0.027	0	2.75E-03	-7.13				
ADP-minerals & metals*	kg Sb eq	0.034	9.24E-06	2.12E-05	0	5.87E-07	-0.024				
ADP-fossil*	MJ	28916	18.9	141	0	7.35	-16065				
WDP	m3	831	0.995	0.466	0	0.330	-299				

**GWP-fossil** = Global Warming Potential fossil fuels; **GWP-biogenic** = Global Warming Potential biogenic; **GWP-luluc** = Global Warming Potential land use and land use change; **ODP** = Depletion potential of the stratospheric ozone layer; **AP** = Acidification potential, Accumulated Exceedance; **EP-freshwater** = Eutrophication potential, fraction of nutrients reaching freshwater end compartment; **EP-marine** = Eutrophication potential, fraction of nutrients reaching marine end

compartment; EP-terrestrial = Eutrophication potential, Accumulated Exceedance; POCP = Formation potential of

tropospheric ozone; ADP-minerals&metals = Abiotic depletion potential for non-fossil resources; ADP-fossil = Abiotic depletion for fossil resources potential; WDP = Water (user) deprivation potential, deprivation-weighted water consumption

\* Disclaimer: The results of this environmental impact indicator shall be used with care as the uncertainties of these results are high or as there is limited experience with the indicator.



#### **Potential Environmental Impact**

Additional Mandatory and Voluntary Indicators

	Results for 1000kg of ERW Steel Pipe									
Indicator	Unit	A1:A3	C1	C2	СЗ	C4	D			
GWP-GHG <sup>1</sup>	kg CO2 eq	2590	1.23	8.59	0	0.258	-1584			
	Results for 1000kg of ERW Steel Pipe									
РМ	[disease inc]	1.74E-04	3.89E-07	7.57E-07	0	4.84E-08	-1.20E-04			
IRP	[kBq U235 eq]	62.3	0.110	0.620	0	0.030	-27.2			
ET-freshwater	[CTUe]	65593	30.8	108	0	4.62	-45356			
HT-cancer	[CTUh]	1.45E-05	3.57E-08	3.31E-09	0	1.38E-10	-1.00E-05			
HT-non-cancer	[CTUh]	5.57E-05	3.17E-08	1.12E-07	0	2.88E-09	-3.67E-05			
SQP	[pt]	12374	4.80	162	0	15.4	-7702			

1 The indicator includes all greenhouse gases included in GWP-total but excludes biogenic carbon dioxide uptake and emissions and biogenic carbon stored in the product. This indicator is thus equal to the GWP indicator originally defined in EN 15804:2012+A1:2013.

**GWP-GHG** = Global Warming Potential total excl. biogenic carbon following IPCC AR5 methodology; **IRP** = Ionizing radiation, human health; **ET-freshwater** = Eco-toxicity (freshwater); **HT-cancer** = Human toxicity, cancer effects; **HT-non-cancer** = Human toxicity, non-cancer effects; **SQP** = Potential soil quality index (SQP)

#### **Use of Resources**


Results for 1000kg of ERW Steel Pipe										
Indicator	Unit	A1:A3	C1	C2	СЗ	C4	D			
PERE	kg CO2 eq	2949	2.22	1.72	0	0.059	-1594			
PERM	kg CO2 eq	0	0	0	0	0	0			
PERT	kg CO2 eq	2949	2.22	1.72	0	0.059	-1594			
PENRE	kg CO2 eq	30685	20.0	150	0	7.81	-17000			
PENRM	kg CFC 11eq	0	0	0	0	0	0			
PENRT	mol H+ eq	30685	20.0	150	0	7.81	-17000			
SM	kg N eq	1047	0	0	0	0	0			
RSF	kg N eq	0	0	0	0	0	0			
NRSF	kg NMVOC eq	0	0	0	0	0	0			
FW	kg Sb eq	107	0.170	0.129	0	0.012	-38.3			

**PERE** = Use of renewable primary energy excluding renewable primary energy resources used as raw materials; **PERM** = Use of renewable primary energy resources used as raw materials; **PERT** = Total use of renewable primary energy resources; **PENRE** = Use of non-renewable primary energy excluding non-renewable primary energy resources used as raw materials; **PENRM** = Use of non-renewable primary energy resources used as raw materials; **PENRM** = Use of non-renewable primary energy resources used as raw materials; **PENRM** = Use of non-renewable primary energy resources used as raw materials; **PENRM** = Use of non-renewable primary energy resources used as raw materials; **PENRM** = Use of renewable primary energy resources; **SM** = Use of secondary material; **RSF** = Use of renewable secondary fuels;

- NRSF = Use of non-renewable secondary fuels; **FW** = Use of net fresh water



#### **Differences versus Previous Versions** This EPD has been revised to reflect the organizational name change, the renewed company logo and the updated official company website address.



#### **Waste Production**

Results for 1000kg of ERW Steel Pipe											
Indicator	Unit	A1:A3	C1	C2	СЗ	C4	D				
Hazardous waste disposed	kg	3.30E-03	0	0	0	0	0				
Non-hazardous waste disposed	kg	0.274	0	0	0	0	0				
Radioactive waste disposed	kg	0	0	0	0	0	0				

#### **Output Flows**

Results for 1000kg of ERW Steel Pipe												
Indicator	Unit	A1:A3	C1	C2	C3	C4	D					
Component for re-use	kg	0	0	0	0	0	0					
Materials for recycling	kg	72.4	0	0	0	950	0					
Materials for energy recycling	kg	7.06	0	0	0	0	0					
Exported energy, electricity	MJ	0	0	0	0	0	0					
Radioactive waste disposed	MJ	0	0	0	0	0	0					



# REFERENCES

#### ISO 14020:2000

Environmental labels and declarations -- General principles

**ISO 14040:2006** Environmental management -- Life cycle assessment -- Principles and framework

**ISO 14044:2006** Environmental management -- Life cycle assessment -- Requirements and guidelines

**ISO 14025:2006** Environmental labels and declarations -- Type III environmental declarations -- Principles and procedures

**EN 15804:2012+A2:2019** Sustainability of construction works - Environmental product declarations - Core rules for the product category of construction product

The International EPD® System www.environdec.com

The International EPD® System The General Programme Instructions v3.01 The International EPD® System PCR 2029:14 Construction products v1.1 (EN 15804:A2)

Ecoinvent 3.7.1 www.ecoinvent.org

SimaPro LCA Software www.simapro.com

Borusan Pipe https://borusanboru.com/en

## CONTACT

#### Third party verfier

Sunil Kumar SimaPro partners for India & Sri Lanka +91-9911921666 SIPL Pvt Ltd www.sipl-sustainability.com

#### **Owner of Declaration**

Borusan Birleşik Boru Fabrikaları San. ve Tic. A. Ş. Ata Mh. Sanayi Cad. No: 54/68 16601 Gemlik/Bursa https://www.borusanboru.com

#### LCA Study & EDP Design Conducted By

Semtrio Sustainability Consulting BUDOTEK Teknopark, No 8/27 Umraniye/Istanbul Turkey www.semtrio.com









borusanboru.com